

This file was downloaded from BI Open, the institutional repository at BI Norwegian Business School <u>https://biopen.bi.no.</u>

It contains the accepted and peer reviewed manuscript to the article cited below. It may contain minor differences from the journal's pdf version.

Unterhitzenberger, C., Müller, R., Vaagaasar, A. L., Ke, Y., Alonderienė, R.,

Minelgaite, I., Pilkienė, M., Wang, L., Zhu, F., Drouin, N., Chmieliauskas, A.,

Simkonis, S., & Mongeon, M. (2022). A multi-level governance model for inter-

organizational project networks. Project Management Journal. Online First.

https://doi.org/10.1177/87569728221131254

Copyright policy of *SAGE*, the publisher of this journal:

Authors "may post the accepted version of the article on their own personal website, their department's website or the repository of their institution without any restrictions."

https://us.sagepub.com/en-us/nam/journal-author-archiving-policies-and-re-use

# A multi-level governance model for interorganizational project networks

Unterhitzenberger, Christine<sup>1</sup>; Muller, Ralf; Vaagaasar, Anne Live; Ke, Yongjian; Alonderienė,

Raimonda; Minelgaité, Inga; Pilkienė, Margarita; Wang, Linzhuo; Zhu, Fangwei; Drouin, Nathalie;

Chmieliauskas, Alfredas; Šimkonis, Saulius; Mongeon, Mylene

## Publsihed as:

Unterhitzenberger, C., Müller, R., Vaagaasar, A. L., Ke, Y., Alonderiene, R., Minelgaite, I., Pilkiene, M., Wang, L., Zhu, F., Drouin, N., Chmieliauskas, A., Simkonis, S., & Mongeon, M. (2022). A multi-level governance model for inter-organizational project networks. *Project Management Journal*. Online First. https://doi.org/10.1177/87569728221131254

# Abstract

This study operationalizes and tests a multi-level governance model for inter-organizational project networks. Results of a qualitative multi case study are used to develop a framework model with three levels of governance, namely metagovernance, governance of networks, and network governance. This framework is validated through a global survey with 225 responses. Type I and Type II governance are confirmed as the organizational elements of network governance and the relationships between the different levels are established. Metagovernance directly impacts network governance and this relationship is mediated through governance of networks for Type I governance and moderated through governance of networks for Type II governance.

<sup>&</sup>lt;sup>1</sup> Corresponding author: c.unterhitzenberger@leeds.ac.uk

#### Introduction

Network governance as a hybrid form of organizing, located between market and hierarchy, has caught the attention of researchers for a number of years (e.g. Grandori & Soda, 1995). Networks are often defined as a group of three or more organizations connected in ways that facilitate repetitive achievement of a common goal (Provan, Fish, & Sydow, 2007). Inter-organizational networks regularly develop, conceive and change themselves to adapt to evolving environments and enhance the performance of their joint projects and their networked organizations (Sydow & Braun, 2018). These inter-organizational interactions require governance over time, which is typically referred to as network governance. Kapucu and Hu (2020, p. 5) define network governance as "the use of formal and informal institutions to allocate resources and coordinate joint action in a network of organizations". However, this typical definition of network governance is insufficient to account for the recurrent collaboration of networked organizations in projects, which takes place over time and simultaneously. A higher level of governance is required, which needs to consider a number of simultaneous networks established by the project-specific combination of organizations in different projects. To account for this difference in the context of a single inter-organizational network, we follow Müller et al. (2022) and adopt the differentiation between 'network governance' for the governance of a single network and 'governance of networks' for the governance of a number of networks (Morris, 1997; Müller, Turner, Andersen, Shao, & Kvalnes, 2014). Earlier research regarded networks as a form of governance for the networked organization, not as a governed entity in its own right (e.g. Provan et al., 2007). Therefore, the focus of these studies is on what is required for the network to govern itself (e.g. Pryke, Badi, Almadhoob, Soundararaj, & Addyman, 2018), rather than the governance of these networks. In order to take into account the governance of a number of networks occurring over time and simultaneously in inter-organizational projects a multi-level governance perspective needs to be adopted. This will allow the development of an end-to-end theory on how networks are governed in large and megaprojects. Hence, we post the following research question: How are longer-term inter-organizational networks governed for recurrent collaborative projects?

Building on this research question, the aim of the present article is to address this omission by testing and validating a framework model for multi-level governance of inter-organizational project networks recently developed by Müller et al. (2022). This framework builds on political governance theory and identified three distinct but interrelated layers of governance, namely metagovernance, governance of networks, and network governance. Based on 28 inter-organizational project network cases in 10 different countries, the framework is generalizable. However, to further enhance its applicability, this present paper tests and applies it by quantitatively operationalizing the formerly qualitative scales and validates them through a worldwide survey. The study results test a framework for the governance of inter-organizational networks for projects, from formation to execution and presents findings from moderation and mediation analyses.

The next section of this article reviews the most relevant literature on multi-level governance, incl. metagovernance, governance of networks and network governance and hypotheses are developed. This is followed by a brief overview on the research design, details on data collection and analysis and results of the quantitative study. The article finishes with a discussion of the findings and a conclusion, where the research question is answered, and the contribution to knowledge is elaborated.

# Literature review

As indicated above, our interest lies in the governance of networked organizations that recurrently execute joint projects, i.e. the governance of project networks. Governance is the framework that outlines the boundaries for management's execution of their tasks and what they will be held accountable for (Müller, 2019). Governance refers to the rules, relationships, systems and processes for exercising and regulating authority, as well as for holding actors accountable for their work (Biesenthal & Wilden, 2014), in other words the conditions for self-regulations (Clegg, Pitsis, Rura-Polley, & Marosszeky, 2002).

Large and complex projects are often accomplished through a network of organizations (Adami & Verschoore, 2018; DeFillippi & Sydow, 2016). These networks are characterized by a multitude of

layers of actors including both vertical and horizontal relationships that evolve throughout the project life-cycle (Denicol, Davies, & Pryke, 2021). The vertical relationships refer to the hierarchical relationship between the actors setting up the collaboration like the sponsor and tier 1suppliers, where the initiating party determines the rules of the game. The horizontal dimension refers to the network of formal and informal relationships between suppliers and other collaborating partners (Denicol et al., 2021). Organizations recurrently collaborate with different sets of organizational actors in performing projects and therefore take part in multiple networks at the same time (Lundin et al., 2015). This complexity poses challenges to governance (Šimkonis, Müller, Alonderienė, Chmieliauskas, & Pilkienė, 2021), which will be addressed through a discussion of three interrelated layers of governance in the realm of recurrent joint project execution, namely metagovernance, governance of networks, and network governance.

#### Metagovernance

On the metagovernance level, public government organizations or private large-scale investors are responsible to oversee how networks are formed for project execution. Metagovernance therefore represents the (semi)permanent policies and guidelines within which individual networks are governed through network governance. Building on political sciences, metagovernance constitutes the "governance of governance" (Torfing, 2016, p. 525) that manages and directs the networks by drawing boundaries for their self-governance. Jessop (2009) proposes that governance failures come as a consequence of insufficient understanding of the circumstances of actions or coordination problems at different levels or lack of alignment regarding the object of governance, the time and space of action or the way actions are related to power and interests of the involved parties. To govern the complex and dynamic relationships of diverse parties in project networks there is a need for metagovernance norms and principles to facilitate clear governance structures (Kooiman & Jentoft, 2009). Jessop (2009) develops a metagovernance framework for investors that includes four modes of metagovernance that are directed by a fifth one. The first mode is *meta-exchange* which refers to the reflexive design of markets and the subdivisions they include. In the project context this refers to

market level decisions investors make e.g. in regard to new power generation or smart city technologies (Braithwaite, 2020; Müller et al., 2022). The second one, *meta-organization*, is about the design of organizations, intermediate organizations and ecologies of organizations, such as the authorization of special purpose vehicles (Müller et al., 2022; Sainati, Brookes, & Locatelli, 2017) *Meta-heterarchy*, the third mode, refers to conditions for self-regulation and includes the choice on how certain networks are formed in projects (e.g. emergent vs. orchestrated) (Lejano, Ingram, & Ingram, 2014; Müller et al., 2022). The fourth mode, *meta-solidarity*, is about enabling opportunities for collaboration among actors for example through knowledge sharing in projects (Ansell, 2000). The fifth mode, *modification of the balance*, stresses that the emphasis placed on each of the other four modes depends on situational contingencies and the context of the project.

Metagovernance has been vaguely addressed in the context of projects (e.g. Li, Lu, Ma, & Kwak, 2018) and a recent study suggests that governance issues in the realm of metagovernance are a cause for failure in megaprojects (Denicol, Davies, & Krystallis, 2020). Müller et al. (2022) found that metagovernance in the context of inter-organizational project networks recognized conditions for how project networks are formed. They identified that metagovernance is typically set by the owner or investor and its settings determine varying network typologies and governance approaches across governance layers. Modes of meta-governance that were identified in the inter-organizational project networks investigated include meta-exchange (to establish the purpose of the network), meta-organization (to determine the network partners), meta-heterarchy (to define the power balance and structure of the network), meta-solidarity (to detect the required composition of the network for a mutual understanding towards collective delivery of future projects) and the balance of metagovernance modes with the objective of minimizing the risk of failure in the governance of a network.

#### Governance of networks

Different types of networks can be found in the context of projects, including networks for project execution, for formal and informal knowledge sharing, or for training and education. Each of the networks requires a specific form of governance and a consideration of their formation, their structure and the overall governance principles. Networks are formed in different ways and can be more or less formal depending on their formation process. When networks are deliberately initiated and designed, i.e. orchestrated for a certain purpose, they tend to rely on more hierarchical governance structures (Denicol et al., 2021). For example, answering to a tender, a client organization will set up and configure the network to deliver a megaproject (Denicol et al., 2021). Networks can also be emerging as actors seek collaboration for various purposes, without the presence of one actor orchestrating the network, for example knowledge sharing networks, or networks for training (DeFillippi & Sydow, 2016). Hence, the characteristics of a network are contingent on how the network was formed.

The governance structure of networks refers to how a particular network is implemented, how participants are related, how relationships are established and maintained and the governance mechanisms in use for defining and monitoring boundaries for self-regulation (Denicol et al., 2021). It reduces inconsistencies and conflicts in measures to accomplish organizational goals and enables strategic action (Müller, 2009). The structure can include horizontal and vertical relationships and a mixture of both formal and informal elements (Inkpen & Tsang, 2005).

The general governance principles for enabling efficient and ethical collaboration – transparency, accountability, responsibility, and fairness (Aras & Crowther, 2010) – apply also to the governance of networks. At the heart of transparency lies the openness and accuracy of information and decisions, for example in disseminating information among stakeholders or making it public, or implementing audits or audit-like practices (Power, 1997). Accountability focuses on the roles, rights and responsibilities of project participants and guarantees that the organization (and in our case the network) has the ability to achieve its objectives by holding individual project roles accountable (Müller, 2017). In contrast to this, responsibility is concerned with the conformation with professional standards, laws and accepted professional practice (Müller, 2017). The principle of fairness concerns

with how fairly individuals and organizations are treated in terms of the distribution of resources, the processes of decision making and interpersonal interactions in performing the work (Unterhitzenberger & Moeller, 2021).

Müller et al. (2022) found that organizations sustain a portfolio of inter-organizational project networks which enables them to work towards short and long-term goals. Networks have been found to be either generic and or project-specific in nature. They identified that upcoming business opportunities are typically triggers for the formation of these networks and the approach to formation subsequently determines the structure of the network. Emerging networks lead to more democratic collaborations between the network partners and are often based on chance meetings or previous working relationships. They found more powerful Type II governance in these networks. In contrast to this, orchestrated networks are typically initiated by the prime contractor and follow a more hierarchical structure with dominance of Type I governance. However, the majority of networks Müller et al. (2022) investigated were based on hybrid formations representing a combination of emerging and orchestrated networks.

#### Network governance

Overall, research on network governance typically addresses cooperation, coordination issues and power distribution for long term operations (Gulati, Wohlgezogen, & Zhelyazkov, 2012), or one-time efforts like mega construction projects (Denicol et al., 2021). Most of the project governance theories focus either on the hierarchical or the networked part of the project (Šimkonis et al., 2021). Network governance, however, involves hierarchical and non-hierarchical structures at the same time and cannot be explained by classic governance theories. Therefore, the multidimensional nature of network governance is revealed by analyzing it through multi-level governance theory (MLG) (Hooghe & Marks, 2001). Although initially MLG was used in political science, Šimkonis et al. (2021) tested the theory in inter-organizational project settings. MLG is revealed by two types of governance taking place simultaneously: Type I governance represents the hierarchical nature of the network. This is a formal structure which involves the owner of the project, prime-contractor, and subcontractors in their hierarchical relationship. In this vertical structure the autonomous project

network participants bring specific competencies and are steered by project network owner or prime contractor to achieve effectiveness (Hooghe & Marks, 2001). Type II governance represents the nonhierarchical structures of the network, where units interact at the task level to accomplish shared goals and strive for efficiency (Hooghe & Marks, 2001). Type II governance is characterized by a more democratic relationship between all project network members and emerges within Type I governance. While Type I is more formalized and institutionalized, the Type II happens informally on a case-bycase basis or can be formally predefined as well.

Network governance recognizes the governance of the joint execution of projects through the network. Adopting multi-level governance as the theoretical lens, Müller et al. (2022) found that the hierarchical structure typically found at the top of hybrid formations of inter-organizational project networks can be explained through Type I governance with clear roles and responsibilities, distinct accountabilities and based on traditional governance theories (Davis, Schoorman, & Donaldson, 1997; Williamson, 1985). Additionally, they found that the more democratic interactions at the lower end of the hierarchy can be explained through Type II governance and being more situation dependent.

Figure 1 summarizes the above discussion on the network governance framework developed by Müller et al. (2022) on the basis of 28 case studies, each representing a network for a project, using 124 interviews in ten countries.

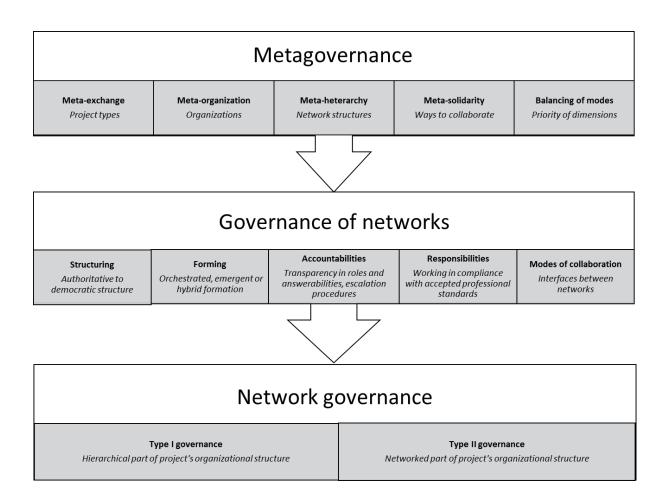


Figure 1: The network governance framework (after Müller et al. (2022)).

# Hypotheses development

The literature review revealed the concepts of metagovernance, the governance of networks, and network governance. Building on MLG theory (Hooghe & Marks, 2001) and on the findings by Müller et al. (2022), we identified two different types of network governance for interorganizational projects, namely Type I and Type II. As outlined above, Type I governance is concerned with the hierarchical parts of the network, whereas Type II is concerned with the non-hierarchical and horizontal interactions in the network. We therefore propose that:

H1: Type I governance and Type II governance are distinct approaches to network governance

The types of governance findings also indicated that they represent levels which are interrelated with a timely logical sequence. Müller et al. (2022) found that metagovernance provides the context in

which the networks can emerge. The specific modes applied in metagovernance act as boundary conditions for the types of networks that can emerge, the types of networking being performed, the types of self-organizing and the types of actors that take part in the network (Torfing, 2016). This represents the metagovernance and governance of networks interface. Having put these metagovernance dimensions in place, the governance of networks determines the governance requirements for the different networks, such as their interfaces, their collaboration and coordination measures, their accountabilities, and responsibilities. The requirements for the governance of networks lay the foundation for network governance with a particular focus on the governing mode as well as the accountabilities and responsibilities of the individual network members. Hence, we propose that:

#### H2: Metagovernance impacts Network governance

Following this, governance of networks is situated in-between metagovernance and network governance and therefore filters the influence of metagovernance on the hierarchy of networked organizations, representing a mediating relationship (Müller et al., 2022). Hence, we propose that:

# H2.1: The impact on Type I Governance is mediated by Governance of Networks

At the same time governance of networks facilitates the link between metagovernance and the governance of the network of horizontal and non-hierarchical organizations, representing a moderating relationship (Müller et al., 2022). Hence, we propose that:

# H2.2: The impact on Type II governance is moderated by Governance of Networks

By proposing H2.1 and H2.2, we hypothesize that governance of networks acts as a mediator and as a moderator at the same time. This is appropriate in the context of this study as we test the relationship with different dependent variables, namely network governance Type I and Type II. The impact of the governance of networks on these different types of network governance varies as we hypothesize that governance of networks filters the influence of metagovernance on Type 1 governance, but facilitates the influence on Type II governance. The hypothesized relationships are visualized in the simplified framework model of multi-level governance for inter-organizational project networks in Figure 2.

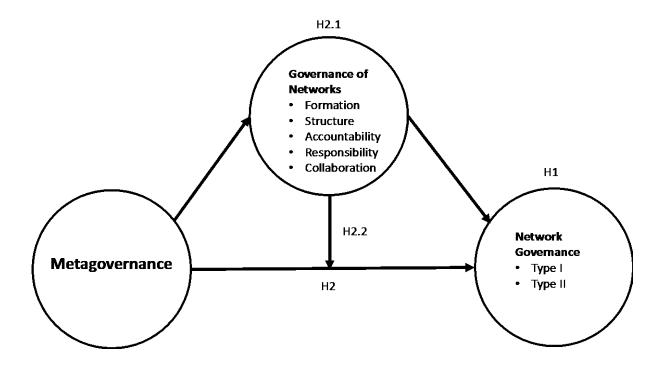


Figure 2 – Simplified framework model of multi-level governance for inter-organizational project networks (measurement model)

# **Research design**

In designing the research, we followed Saunders, Lewis, and Thornhill (2019) six-step process. We took critical realism's ontological and epistemological stance by assuming a mind-independent reality, where subjectively interpreted phenomena are underpinned by objective and observable occurrences (Bhaskar, 2016). We conducted a global survey to validate Müller et al. (2022) framework model as depicted in Figure 2 with the hypothesized relationships between metagovernance, governance of networks and network governance. Data were collected through a questionnaire and analyzed through factor analysis and mediation and moderation relationships were tested aligned to the hypotheses. In the following we present the details for the quantitative study including data collection and analysis and presentation of the findings.

#### Data collection

We operationalized the constructs from the results of Müller et al. (2022) described above and developed a questionnaire. Below is a brief overview of the measurement constructs, whilst the detailed questionnaire items and their grouping by subjects is shown in Appendix A.

The questionnaire started with questions on the network topology of the respondent's project and the location of their organization in the network (i.e. hierarchy, network, or hybrid). Using ANOVA analysis, these data were used to assess significant differences in governance by network topology.

*Network Governance* was operationalized to assess Type I and Type II governance as multi-item constructs, which where later factor analyzed into two distinct network governance constructs. Following Müller et al. (2022), Type I questions asked for non-overlapping accountabilities, use of SPVs, formal management authority, and delivery through Type II organizations. Type II questions asked for overlapping accountabilities and informal governance. All items used five-point Likert scales from Strongly Disagree to Strongly Agree.

In a similar vein, *Governance of Networks* used multi-item constructs for structuring of networks (using dimensions for governance, leadership and control approaches), setting of accountabilities (clearness of definition, knowledge of them internal and external to the project), responsibilities (working conforming to accepted standards, its monitoring and possible punishment), and the ways of collaboration across networks (freedom in choice of collaboration partners). Formation was assessed on a one-item scale from formal selection to informal activities. Each of these construct was measured on semantic-differences five-point Likert scales, and afterwards factor analyzed in their respective factor, except for Formation, which was normalized using z-scores, for compatibility with the factor scales.

In the interest of parsimony in an already complex model of eight constructs over three levels, *Metagovernance* was designed as a single compound construct, consisting of five questions. These were meta-exchange (type of market), meta-organization (freedom in organizing), meta-heterarchy (freedom in governance structures), and meta-solidarity (sponsor's support in finding collaboration)

partners). All items were measured on five-point Likert scales from Strongly Disagree to Strongly Agree. The answers were factor analyzed into the related Metagovernance variable.

This was followed by questions on network and governance performance (which were adapted from Müller, Shao, & Pemsel, 2016) and demographic questions on the role and tenure of respondents, geography, industry, costs, and scope of the project, as well as size of the respondent's organization. Snowball sampling was used by contacting professional organizations for project managers and the researchers' existing networks and asking them to distribute the questionnaire to eligible individuals in project management, management, or project team member roles related to inter-organizational networks for projects. The invitation email contained a link to a website of one of the researchers' universities, where the details of the study, its aims and research questions, the use of personal data, and the respondent's rights in terms of GDPR compliance were explained. A link on that website led to the online questionnaire. The chosen sampling approach does not allow for the calculation of a traditional response rate. 228 answers were collected. Three responses were excluded because two respondents entered the same data twice, and one respondent negatively answered the question on study consent. The final sample consisted of 225 usable responses. Appendix B shows the demographics.

## Data analysis

Factor analysis using Principle Component Analysis with Varimax rotation was used to validate the constructs outlined above. Regression analyses were used for meditation tests and hierarchical regressions analysis (HRA) for moderation tests.

Possible mediation effects of the relationship between metagovernance (MetaGov) and network governance (NWG) were tested separately for network governance Type I (NWGT-I) and network governance Type II (NWGT-II). The proposed mediators, i.e. the governance of networks (GoN) variables, were tested for correlation with MetaGov to determine if they qualify for mediation analysis. We applied Kenny (2009) four-step process and Variance Accounted For (VAF) thresholds

of <20% for no mediation and >80% for full mediation (as defined by Hair, Hult, Ringle, & Sarstedt, 2014).

Possible moderation effects were tested through HRA for each of the two dependent variables NWGT-I and NWGT-II. The first step introduced the control variables for the respondent role, experience, project scope, organization size, network size, industry, and project costs. The second step added the independent variable to test the primary effect of MetaGov on network governance (NWG). The proposed governance of network moderator variables GoNForm, GoNStructure, GoNAcc, and GoNResp were added in the third step, and finally, the interaction terms in the form of the products of independent and moderator variables were entered in the fourth step. Moderator effects can either modify the form (i.e., the slope of the regression curve) or the strength (the R<sup>2</sup>) of the relationship between independent and dependent variables. To identify the particular type of moderation effect of the potential moderator variables, we followed Sharma, Durand, and Gur-Arie (1981) process to identify the specific nature of the types of moderator variables:

- In case of significant interaction between the moderator and independent variable (step 4),
  proceed to ii, otherwise to iii.
- ii. If the moderator relates to the independent variable, it is a "quasi moderator" (i.e., a mix of antecedent and moderator variable). Alternatively, it is a "pure moderator" that influences the relationship between independent and dependent variables.
- A significant correlation between moderator and the independent or dependent variable indicates it is not a moderator but a possible antecedent variable. In case of no correlation, it is a potential homologizer, which is tested in iv.
- iv. The sample is split into subgroups on the basis of the hypothesized homologizer. These subgroups are tested for significant differences in predictive validity (R<sup>2</sup>). In case of significant differences of R<sup>2</sup> values across subgroups, the moderator is a homologizer, which influences the strength of the relationship between independent and dependent variables. Otherwise, it is not a moderator.

#### Validity and reliability

Validity of the data was pursued by deriving measurement constructs from existing literature and the qualitative study described above. A pilot test with eight respondents from academia and industry validated the constructs' face validity and helped correct minor spelling mistakes and rephrasing of one demographic question. The answers of the pilot respondents on this demographic question were excluded from the final analysis.

Confirmatory factor analysis (CFA) was conducted to test for convergent and discriminant validity. For convergent validity we measured the Average Variance Extracted (AVE) and all constructs had an AVE at or above the 0.5 threshold suggesting that all variables within each construct correlate well with each other (Hair, Hult, Ringle, & Sarstedt, 2017). All items loaded highest on their respective construct and the indicator loadings on other constructs are smaller than the square root of the AVE indicating no issues with discriminant validity (Fornell & Larcker, 1981; Hair et al., 2017). Reliability was assessed using Cronbach Alpha tests (Cronbach, 1951) and all constructs were at or above the 0.6 threshold with a significance of .05 or better. For composite reliability (CR) all constructs were at or above the 0.7 threshold (Hair et al., 2017). Multicollinearity was measured through the variance inflation factor (VIF) with all values between 1.0 and 1.9 which is far below the maximum threshold of 5.0 for collinearity (ibid).

CMB was addressed following Podsakoff and Organ (1986) by including ex-ante reminders for anonymity of data, that there are no right or wrong answers, and that answers should be related to the last finished project. A Harman ex-post test identified 41 factors, of which the largest explained 21% of the variance, which is far below threshold of 50%. Moreover, the VIF below 3.3 for all constructs is indicative of the lack of Common Method Bias (CMB) issues (Kock, 2015). Hence, we assumed CMB not to be an issue.

#### Analysis and results

#### Descriptive statistics

Respondents came from the following industries: construction (37%), engineering/manufacturing (18%), IT/Telecom (13%), Finance (4%), Transport (4%), Education (4%) and others (21%). 57% of the projects the respondents reported on were of a construction/engineering/manufacturing type, and 20% IT/Telecom, 7% organizational change, and 16% others. 77% of the projects were national and 22% international. Most of the projects were from China (64%) and Europe/North America (24%). The most popular size of projects is between  $\leq 1$  and 5 million in costs (30%), with less 0.1 million (9%), 0.1-1 million (26%), 5-50 million (21%), and above 5 million (12%). The hybrid structure was the most popular project network topology (52%), 30% hierarchical, and 17% network. Of the respondents, 71% were project managers or other managers, and 19% were team members, 4% owner/sponsors. Most of the respondents have more than ten years of experience in their role, 11% less than two years, 28% between 2-5years, 28% between 6-10 years. The size of the respondents' home organization was most often 250-1,000 employees (39%), 10% less than 50, 25% between 50-250, 11% between 1001-5000. The network size was in the majority less than ten organizations (53%), with 40% between 10-50, 5% between 51-100, and 4% more than 100.

The questionnaire items had missing values of less than 2.2%, skewness within  $\pm 2$  and kurtosis within  $\pm 3$ , indicating eligibility of the data for the chosen analysis techniques (Hair, Babin, Money, & Samouel, 2003). Table 2 shows the descriptive statistics of the constructs, which are the normalized results of factor analysis, hence all have a mean of zero and a standard deviation of 1. The skewness and kurtosis indicate again normality of the data, while the larger minimum values (as opposed to maximum values) of NWGT-I and NWGT-II indicate that a few network governance setups varied from the mean by having overlapping responsibilities, no SPVs, or did not use Type-II organizations for project delivery. Similarly indicate the larger minimum values for GoN Accountabilities and Responsibilities, that these are not clearly defined in a few of the assessed networks.

	N	Minimum	Maximum	Skewness		Kurtosis	
	Statistic	Statistic	Statistic	Statistic	Std. Error	Statistic	Std. Error
NWGT-I	127.00	-3.86	1.88	-0.98	0.21	2.28	0.43
NWGT-II	127.00	-3.57	2.17	-0.69	0.21	1.04	0.43
GON Formation	225.00	-1.37	2.34	0.20	0.16	-0.76	0.32
GoN Structure	225.00	-2.23	2.46	0.21	0.16	-0.13	0.32
GoN Accountabilities	223.00	-3.39	1.64	-0.50	0.16	0.39	0.32
GoN Responsibilities	224.00	-3.33	1.80	-0.51	0.16	0.57	0.32
Meta Governance	219.00	-3.31	2.11	-0.60	0.16	0.59	0.33

GoN = Governance of Networks, NWGT = Network Governance Type,

Table 2 – Descriptive statistics

#### Factor analyses

The factor analyses, including factor names, loadings, and measures for variance explained, KMO, significance, and Cronbach Alpha are shown in Table 3. Questions on network governance loaded on two factors. The first comprised the questions on the governance of the hierarchical management of the network, i.e. network governance Type I (NWGT-I), and the second the governance of the delivery of the project outcome through the networked organizations (non-hierarchical), i.e. network governance for network governance, where the former addresses the hierarchical and managing part of the project network structure and the latter the networked delivery part. This supports hypothesis H1.

Factors for governance of networks (GoN) and metagovernance (MetaGov) were extracted individually for each variable, with each set of questions loading on a single factor. Table 3 shows that reliability and other quality measures met the established standards and thereby mirrored the theoretically derived concepts, except GoN collaboration. This factor did not reach the minimum of 50% variance explained, KMO of 0.5 and Cronbach Alpha of 0.6, and was excluded from further analyses. All other factors replaced the original questionnaire items in subsequent analyses (Hair, Anderson, Tatham, & Black, 1998).

	gover	work mance NG)		Metagovernan ce			
Factor name	NWG Type I	NWG Type II	GoN Structuri ng	GoN Accountabiliti es	GoN Responsibiliti es	GoN Collaborati on	Metagoverna nce
Variable name	NWGT -I	NWGT -II	GoNStruc	GoNAcc	GoNResp	GoNCollab	MetaGov
Variance explained	29%	26%	55%	67%	64%	47%	63%
KMO		5 <b>78</b>	0.69	0.667	0.582	0.499	0.643
Cronbach Alpha	0.612	0.618	0.59	0.74	0.69	0.42	0.705
Q4.1	0.690	-0.204					
Q4.2	0.692	0.089					
Q4.3	0.670	0.028					
Q4.4	0.592	0.410					
Q4.5	-0.022	0.859					
Q4.6	0.040	0.780					
Q17			0.702				
Q18			0.742				
Q19			0.776				
Q20.1				0.796			
Q20.2				0.865			
Q20.3				0.791			
Q20.4					0.798		
Q20.5					0.892		
Q20.6					0.704		
Q20.7						0.534	
Q20.8						0.816	
Q20.9						0.667	
Q2 <b>0</b> .11							0.849
Q20.12							0.789
Q20.13							0.739

All factors significant at p < 0.001

# Table 3 – Factors

The correlations between the variables are shown in Table 4, indicating the strength, significance, and direction of the pairwise correlations. Both positive as well as negative correlations exist, giving a first support of the model and its variables. This provides for the subsequent regression analyses, where the parameters for a linear equation are identified to predict values of the dependent variable.

As shown in Table 4, MetaGov significantly correlates with NWGT-I, but not with NWGT-II, giving partial support for hypothesis H2.

	MetaGov	NWGT-I	NWGT-II	GoNForm	GoNStruc	GoNAcc
MetaGov						
NWG Type I	0.253***					
NWG Type II	0.272	0.014				
GoNForm	-0.126	-0.244***	0.155			
GoNStruc	0.061	-0.039	0.292***	0.138		
GoN Acc	0.489****	0.459****	0.075	-0.203*	-0.006	
GoNResp	0.352****	0.526****	0.006	-0.336	-0.083	0.62****

\* p  $\leq$  0.05; \*\* p  $\leq$  0.01; \*\*\* p  $\leq$  0.005; \*\*\*\* p  $\leq$  0.001

#### Table 4 – Correlations

ANOVA test for differences by network topologies and sample demographics showed no significant differences in most analyses (including tests for differences by national cultures). The differences found are shown in Table 5. An obvious result is that network governance Type II (NWGT-II) is stronger expressed in hybrid than in hierarchical networks. More interesting is that liberal (in contrast to structured) governance, democratic (in contrast to authoritarian) leadership, and outcome (in contrast to behavior) control are significantly more expressed in network topologies compared to hierarchies, in Europe (compared to China), in international (compared to national) projects, and in larger (compared to smaller) projects. Informal selection of network partners is significantly more used by smaller organizations and IT (compared to engineering/construction) projects. Working according to and enforcing the compliance with professional working standards is significantly more expressed in engineering (compared to IT and organizational change) projects and in large networks of more than 100 companies (compared to networks with less than ten companies).

Differences by	Variable	Higher in	than in	ANOVA p	Scheffe p
Тороюду	NWGT-II	Hybrid	Hierarchy	0.014	0.03
	GoNStruc	Network	Hierarchy	0.022	0.022
Country	GoNStruc	Europe	China	0.003	0.023
Geographical scope	GoNStruc	International	National	<0.001	
Size of organization	GoNForm	<50 employess	251-1 <b>000</b>	0.007	0.025
(in employees)		<50 employess	>5000		0.045
	GoNStruc	<50 employess	251-1 <b>000</b>	0.017	0.036
Project type	GoNStruc	п	Engineering	0.001	0.004
		Other project types	Engineering		0.02
	GoNResp	Engineering	п	0.002	0.039
		Engineering	Org change		0.026
Project size (in costs)	GoNStruc	< € 100,000	€ 5-50 million	<0.001	0.004
		<€ 100,000	>€ 50 Million		0.018
Size of network	GoNResp	> 100 organizations	Less than 10	0.003	0.039

Table 5 – Differences by network topologies and geographics

# Mediation analysis

A possible mediation effect of the governance of networks GoN variables on the relationship between metagovernance (MetaGov) and network governance (NWG) was tested separately for the NWGT-I and NWGT-II dependent variables. Of the GoN variables, only GoNAcc and GoNResp correlated with MetaGov, hence qualified for the analysis. The results are shown in Table 6.

We applied Kenny (2009) four-step process and Variance Accounted For (VAF) thresholds of <20% for no mediation and >80% for full mediation (as defined by Hair et al., 2014). Table 6 indicates that GoNAcc fully mediates (85%) the relationship between MetaGov and NWGT-I (Model 1), as shown by the drop of the beta coefficient of the relationship between MetaGov and NWGT-I from .246 Step

1 (without mediator variable) to 0.035 (with mediator variable). For the same relationship, a partial mediation (67%) by GoNResp is identified in Model 3. The mediation effect of GoNAcc and GoNResp on the MetaGov and NWGT-II relationship is negligible (Model 2 and 4). Hence, GoN partly mediates the impact of MetaGov on network governance (NWG), giving support for hypothesis H2.1. More detailed, the effect of MetaGov on the NWGT-I is absorbed by the diligence with which accountabilities and responsibilities of the networked organizations are defined at the governance of networks (GoN) level.

	Model 1	Model 2	Model 3	Model 4
Independent variable (IV)	MetaGov	MetaGov	MetaGov	MetaGov
Mediating variable (MV)	GoNAcc	GoNAcc	GoNResp	GoNResp
Dependent variable (DV)	NWGT-I	NWGT-II	NWGT-I	NWGT-II
Step 1 (IV-DV)	0.246***	0.278***	0.246***	0.278***
Step 2 (IV-MV)	0.439****	0.439****	0.304****	0.304****
Step 3				
IV-DV	0.035****	0.316**	0.074	0.314****
MV-DV	0.436****	0.096**	0.492****	-0.103
Indirect effect	0.191	0.042	0.150	-0.031
Total effect	0.226	0.358	0.224	0.283
VAF	85%	12%	67%	-11%
	Full mediation	No mediation	Partial mediation	No mediation

\* p  $\leq$  0.05; \*\* p  $\leq$  0.01; \*\*\* p  $\leq$  0.005; \*\*\*\* p  $\leq$  0.001

Table 6 – Mediation analysis

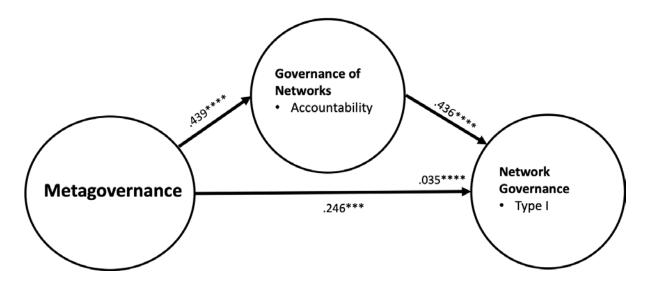


Figure 3 – Final mediation model

#### Moderation analyses

Possible moderation effects were tested through HRA for each of the two dependent variables NWGT-I and NWGT-II, see Table 7. The left side of Table 7 shows the results for NWGT-I as the dependent variable. The model is significant with an Adjusted R-square of 26% ( $p\leq0.001$ ). Step 2 shows a significant main effect between MetaGov and NWGT-I. The significant result for the proposed moderator GoNResp in Step 4 and its correlation with MetaGov (Table 4) classify it as quasi moderator, which is not a moderator. It combines the characteristics of independent and moderator variables, holding an indeterminable role in the tested relationship.

The correlation with MetaGov classifies GoNAcc (see Table 4) as another antecedent variable, not as a moderator. The insignificant correlation results for GoNForm, GoNStruc and GoNAcc to the other moderators (step 3) and interaction terms (step 4) indicate that that they have no interaction with the independent variable and are not related to either the independent or the dependent variable. This identifies them as candidates for homologizer tests, with Table 7 showing the results thereof. Subsample tests using GoNForm and GoNStruc indicate no significant differences in R<sup>2</sup> across samples. Hence these variables and none of the other proposed moderators meet the moderator criteria for the MetaGov – NWGT-I relationship.

The right-hand side of Table 7 shows the hierarchical regression model for the dependent variable NWGT-II. The model is significant, with an Adjusted R-square of 17%. The correlation between NWGT-II and GoNStruc qualifies the latter as another antecedent variable, not a moderator. The insignificant moderator and interaction variables qualify them for homologizer tests, shown in Table 8, right side. All three (GoNForm, GoNAcc, and GoNResp) are homologizers as they significantly influence the R<sup>2</sup> between MetaGov and NWGT-II. However, their impact varies. While the increase of GoNAcc and GoNForm decreases the strength of the relationship, an increase in GoNResp increases it. Hence, GoN moderates the MetaGov to NWGT-II relationship, which supports

Hypothesis H2.2. Higher levels of defined accountabilities and informal partner selection processes at the governance of network (GoN) level reduce the strength of the MetaGov to NWGT-II relation, whereas clearer defined responsibilities strengthen this relationship.

Variables entered	Dependent variable: NWGT-I				Dependent variable: NWGT-II			
	Step 1	Step 2	Step 3	Step 4	Step 1	Step 2	Step 3	Step 4
Control variables								
Experience (years	-0.007	-0.028	-0.059	-0.078	-0.110	-0.129	-0.099	-0.091
in role)	-0.007	-0.020	-0.035	-0.070	-0.110	-0.125	-0.055	-0.031
Country category	0.084	0.094	0.005	0.019	0.073	0.082	0.065	0.076
Scope of project	0.007	-0.007	0.031	0.042	0.184	0.170	0.063	0.051
Size of company (in	-0.105	-0.095	-0.097	-0.114	-0.067	-0.058	-0.010	-0.010
employees)	-0.105	-0.055	-0.051	-0.114	-0.007	-0.000	-0.010	-0.010
Industry category	-0.113	- <b>0</b> .123	-0.077	-0.076	-0.141	-0.150	- <b>0</b> .154	- <b>0</b> .129
Size of network	0.122	0.161	0.097	0.117	<b>0</b> .123	<b>0</b> .161	0.120	0.148
Cost of project	0.176*	0.214*	0.139	0.131	-0.065	-0.029	0.059	0.005
Independent variabl	es							
MetaGov		0.332****	0.092	0.230		0.319****	0.351****	0.599*
Moderator variables								
GoN Formation			-0.091	-0.087			0.136	0.096
GoN Structure			-0.015	-0.056			0.282***	0.290*
GoN Accountability			0.200	0.180			-0.013	-0.052
GoN Responsibility			0.290*	0.324*			<b>-0.0</b> 51	-0.001
Interaction terms								
MetaGov*GoNForm				-0.158				-0.244
MetaGov*GoNStruc				0.003				-0.160
MetaGov * GoNAcc				-0.046				0.006
MetaGov*GoNResp				0.096				0.016
F for regression	1.057	2.639*	4.070****	3.092****	1. <b>04</b> 5	2.473*	2.934**	2.531***
F for change	1.057	12.844****	5.899****	442.000****	1. <b>04</b> 5	11.692	3.385*	1.234
R-square	0.068	0.174	0.337	0.350	0.068	<b>0</b> .165	0.268	0.306
Adj. R-square	0.004	0.108	0.254	0.237	0.003	0.098	0.177	0.185

N=109; Main table standard coefficient beta; \* p ≤ 0.05; \*\* p ≤ 0.01; \*\*\* p ≤ 0.005; \*\*\*\* p ≤ 0.001

Table 7 – Hierarchical regression analysis

Potential moderator		<b>NWGT-I</b>			NWGT-II	
	Low	High		Low	High	
	R-Square	R-Square	Z	R-Square	R-Square	Z
GoNForm	0.48	0.311	1.7928	0.4	0.21	2.1319*
Ν	59	<b>50</b>		59	50	
GoNStruc	0.52	0.447	0.7865			
Ν	52	57				
GoNAcc				0.514	0.228	3. <b>08</b> 51*
Ν				44	65	
GoNResp				0.179	0.434	-3.0675*
Ν				59	66	

\* p ≤ 0.05

Table 8 – Homologizer test

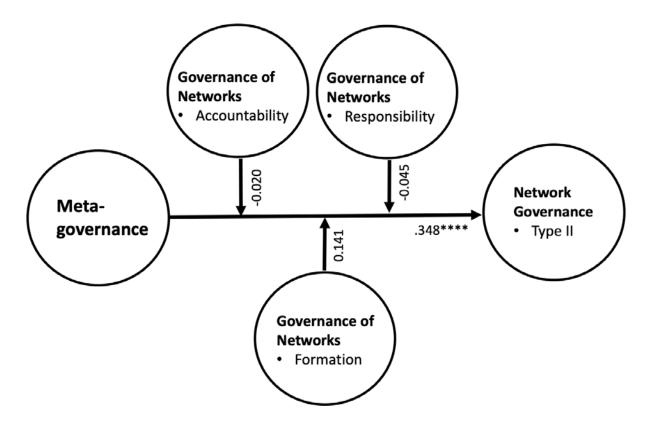


Figure 4 – Final moderation model

In summary, the results indicate that clearness of accountabilities and responsibilities at the governance of networks (GoN) level

- Mediates the impact of MetaGov on the network governance Type I (NWGT-I)

Moderates the strength of the relationship between MetaGov and network governance
 Type II (NWGT-II)

Formality in the selection of partner organizations in the network strengthens the impact of MetaGov on the network governance Type II (NWGT-II).

# Discussion

This study is the first to investigate the relationship between metagovernance, governance of networks, and network governance for inter-organizational project networks. The quantitative confirmation of the qualitatively developed model by Müller et al. (2022) allowed to validate the original model and identify the nature of the relationships of the underlying dimensions of each governance level. This provides insights into the relationships between governance layers, which is frequently described as complex, multifaceted or indeterminable (e.g., Frey & Ramírez, 2019; Joslin & Müller, 2015). The proposed and conformed hierarchical governance model implies a causality stemming from metagovernance as the most permanent form of governance in this model, via governance of networks at the intermediate level, on to network governance at the lowest level. The results show the nature of the intervening role of governance of networks is multifaceted and differs by the targeted dimension at the network level.

The five reflective dimensions of metagovernance – meta-exchange, meta-organization, metaheterarchy, meta-solidarity, and the balancing thereof (as defined by Jessop, 2009) – are empirically confirmed as a suitable construct for measuring the concept. Moreover, the study showed metagovernance's influence on both subordinated governance layers. Hence, the investor and/or project sponsoring organization's reflective capabilities in defining the 'rules of the game' to avoid governance mistakes at lower levels play a crucial role in the hierarchy or network of governance layers/nodes. This is in line with Sørensen and Torfing (2007, p. 169), claiming that "...*it is not possible to regulate governance networks by means of traditional sovereign forms of detailed, hierarchical and bureaucratic regulation. Sovereign forms of regulation would inevitably undermine*  *the self-regulating capacity of the networks*". Instead, metagovernance allows for the continuous adaptation and refinement of the five dimensions over time. Thus, allowing the subordinated self-regulating networks to act and react in a fine-tuned balance of stability and flexibility, which provides the greatest possible freedom to act within limits needed to avoid governance failure (Jessop, 2009). Thus metagovernance, as identified in this study, echoes the definition by Kooiman and Jentoft (2009, p. 823) by providing "governance order where values, norms and principles are advanced according to which governance practices can be formed and evaluated".

Network governance emerged as a two-dimensional construct. One dimension (NWGT-I) represents Type I governance's structural characteristics and its hierarchical relations with non-overlapping accountabilities, including the networked structure of Type II organizations. Thus, the governance of the management of the network. The other dimension (NWGT-II) represents the dynamic and overlapping accountabilities of the delivery partners in the network and their ad-hoc coordination of resources. Thus, the governance of the delivery in the project. This mirrors the Type I and II governance concepts for multi-level governance as outlined by Hooghe and Marks (2001) and validated for projects by Šimkonis et al. (2021). The dimensions are differently influenced by metagovernance, with NWGT-I being mediated and thereby partially absorbed by dimensions of governance of networks. Contrarily the impact on NWGT-II, is moderated by governance. This confirms findings from political science, where changes in metagovernance, such as new policies for competition, have diverse influences, for example, on organizations' design at Type I and II governance levels (Flinders & Huggins, 2021).

Governance of networks has a pivotal position by controlling the impact of metagovernance and providing additional antecedents that influence network governance. For NWGT-I the Governance of Networks dimension for strict to liberal governance and leadership (GoNStruc) has no impact, whereas the network formation process (GoNForm) is an antecedent where increasing formality correlates with the increased strength of network governance. The governance of networks dimension for responsibility in terms of following and enforcing professional working standards (GoNResp)

partly absorbs and replaces the impact of metagovernance on network governance, whereby a higher level of professional standards correlates with stronger network governance. Finally, the definition of accountabilities at the governance of networks level fully absorbs the impact of metagovernance and replaces it by its own positive correlation with network governance. In summary, a strong definition of accountabilities, responsibilities, and formal network formation processes strengthen Type I governance (NWGT-I).

NWGT-II is subject to different influences. Here, the governance of networks dimension for strict to liberal governance and leadership (GoNStruc) positively correlates to network governance. Hence, more liberal governance and more democratic leadership lead to stronger Type II governance for delivering the project outcomes. Informal formation processes for network formation and definition of accountabilities at the governance of networks level do not impact network governance directly but weaken the impact of metagovernance on it. Emphasis on professional working standards strengthens this relationship. Hence, governance of networks coexists with metagovernance and impacts both directly (through GoNStruc) and indirectly by influencing the strength of the relationship between metagovernance and the networked Type II governance. More liberal and democratic approaches and responsible working standards lead to a stronger impact by metagovernance, which provides the values and 'rules of the game' to orient network governance. Informal formation of networks and clear accountabilities set at the governance of networks level lead to a weaker impact of metagovernance on Type II governance (NWGT-II). Thus, provide Type II governance with a context that allows for decision-making at the network level, stemming from the freedom in formation and the possible clash between accountabilities set at the metagovernance and the governance of networks level, and the situational requirements at the network level. This echoes McGuire's (2013) finding that complex network contexts require increased decision-making authority at the network level.

We can now refine the originally descriptive theory developed by Müller et al. (2022) into a predictive theory (in the sense of Svejvig, 2021). We use the guidelines for presenting theory as the What, How, Why, and Where/when/how of an observed regularity (Whetten, 2002). Metagovernance, governance of networks, and network governance constitute the variables (the What) in the

hierarchical and time-sequenced governance model. This sequence implies a theoretical causality in the same order, which might be disturbed through recursion or nesting in practice. In terms of interaction (the how), metagovernance influences the two other variables directly and positively. That means higher levels of metagovernance lead to higher levels of the two other governance variables. Metagovernance impacts both dimensions for network governance, albeit in a complex intervention through the dimensions for accountabilities and responsibilities at the governance of networks level. Governance of networks impacts network governance by providing antecedent variables for the governance of the structure (NWGT-I) in the form of the informal formation processes for networks and fully mediating the impact from metagovernance through the definition of accountabilities, and partly mediating it through clarifying responsibilities. The network governance dimension for the governance of delivery (NWGT-II) is positively impacted by setting liberal and democratic structures at the governance of networks level. The impact of metagovernance increases in cases of clearly defined responsibilities, unclearly defined accountabilities, and formal selection processes at the governance of networks level.

The underlying reasons (the Why) for these effects are partly explained by contingency theory (Donaldson, 2001), whereby the dependent variable (network governance) is optimized by the independent variable (metagovernance), taking on different values contingent on contextual influences (governance of networks). For example the maximization of NWGT-II as a dependent variable through the impact of metagovernance as an independent variable is contingent on the governance of networks dimension for network formation, accountabilities, and responsibilities. The particular combination of these dimensions steers the strength of metagovernance's influence on network-level governance. Similarly, governance of networks absorbs some of the influence of metagovernance on NWGT-I when the specific dimensions such as defined accountabilities and responsibilities of governance of networks are present.

The theory's boundary conditions (the where/when/who) was initially defined as large infrastructure projects, as these were the sample characteristics of the qualitative study. With the present study's mix of different project types, sizes, and network sizes, this limitation becomes blurred. The sample size of

225 different networks provides the quantitative base for the generalization of the results. However, boundary conditions still prevail, as the theory reflects predominantly project and other managers' perspectives, and the theory mainly applies to their particular view of networks. Similarly, the dominance of engineering, construction, and IT projects limits the theory's applicability to other project types. Further limitations can be identified by comparing the circumstances to which the theory should be applied for presence in Appendix B and Table 6. Circumstances not present there could be interpreted as limitations to the theory.

# Conclusion

This study provided insights into the complex interrelationships between metagovernance, governance of networks, and network governance for inter-organizational projects. Its focus was global, and tested a qualitative model quantitatively to provide deep understandings concerning multi-level relationships between governance levels. A number of significant theoretical contributions were made: First, the most prominent contribution is the development of a predictive theory on multi-level governance of inter-organizational project networks and validation of a framework model in that regard. The governance of inter-organizational project networks has long been a black box for governance researchers in the field of project studies. This theory and the corresponding model provide in depth understanding of the dynamic and complex relationships between the different levels of governance in such networks. Second, the five reflective dimensions of metagovernance were empirically verified as a suitable construct for measuring the concept and Type I and Type II governance were established as distinct approaches to network governance. Third, the proposed hierarchical governance model implied the presence of causality from metagovernance, as a permanent form of governance, to governance of networks to network governance at the lowest level. Higher levels of metagovernance led to enhanced governance of networks and network governance. Governance of networks was found to impact network governance through antecedent variables for the governance of structure through information formation processes for networks and fully mediating the impacts of metagovernance via definition of accountabilities and partially mediating through

clarifying responsibilities. Impacts of metagovernance increased where there were examples of clearly defined responsibilities, unclearly defined accountabilities, and formal selection process at the governance of networks level. This implication of causality from metagovernance to governance of networks to network governance contributes to the academic understanding of how inter-organizational project networks are governed.

This work also has practical implications as it demonstrates that practitioners have a range of options in structuring interorganizational networks, that the different levels of governance require proactive management between them, that clear accountabilities are essential for project success, that standards should be defined for the network coordination and that an "iron cage" of being trapped in Type I or Type II structures should be avoided. This knowledge will enable practitioners to proactively design their interorganizational project networks to suit their requirements knowing the influence of different governance options.

A few limitations were apparent in this research, which include reliance on project and other managers' perspectives, which may entail certain biases and a myopic lens, dominance of engineering, IT and construction projects, and dominance of geographical locations in the sample in a purported global study. This might be balanced by strengths given through use of existing and validated theories, as well as the strong qualitative study underlying the this validation study, with its large, global sample and number of interviews.

Future research should investigate the role and impact of the individual metagovernance dimensions on the two subordinated governance layers. Hence use a disaggregated perspective towards metagovernance to better understand the details of its functioning in complex governance settings. Furthermore, it will be of interest in the future to understand the roles of the various governance dimensions in project performance. To that end, studies investigating the impact of governance layers, or governance variables, on the performance of projects executed through networks are indicated to establish a framework of governance with 'screws' to fine-tune the governance settings for performance optimization. Other studies could probe projects in other sectors and locations to test the applicability of our model in other contexts. Furthermore, the role of individual actors in the networks

should be explored to deepen the understanding of their impact on the three levels of network governance. Additionally, the deeper underlying influences of socio-demographic variables of individual actors, such as gender, concerning the governance of networks and network governance could be explored.

# Acknowledgement

We would like to thank Þórdís Arnardóttir and Helga Kristín Gunnlaugsdóttir, Alumni of MSc Project Management, University of Iceland, for their support in analysing some of the data. Furthermore, we would like to thank Project Management Institute which funded parts of this research.

# Appendix A – Questionnaire

Ques- tion	Dimension	Question	Scale
01		Consent question	1
QI	Network design		1
Q2	Topology	Structure of the organizations in the project (Hierarchy, network, hybrid)	1
03	Topology	Location of the organizations in the network (Hierarchy, network, hydro)	1
Q.J	Network Governan		-
Q4.1	Type 1 governance	Responsibilities of T1 organzaitions do not overlap	2
Q4.2	Type 1 governance	SPVs are allowed for this project	2
Q4.3		T1 organizations formally steer the project	2
Q4.4		T2 organizations deliver the products/services required to accomplish the project's objectives	2
	Type 2 governance	T2 organizations responsibilities can overlap	2
Q4.6	.,	T2 organziations informally steers the ad-hoc use of resources	2
<b>4</b>	Governance of netv		
Q14	Formation	The selection of organizations for my project wasdone Formal slection proces versus informal activities	3
Q15		Other networks the organization is member of	4
Q16		Nature of the network refrerred to in answering this questionnaire	4
	Structure	Governance of the project Struct versus Liberal	3
Q18		Leadership of the project Authoritarian versus Democratic	3
Q19		Control approach Behavior control versus Outcome control	3
Q20.1	Accountability	Accountabilities in the network are clearly defined	2
Q20.2		Kowledge of who to contact in case of technical problems	2
Q20.3		Knowledge of who to contact for technical issues that require external help	2
Q20.4	Responsibility	Work is executed following professional standards	2
Q20.5		Conformance with standards is controlled or monitored	2
Q20.6		Non-conformance with working standards gets punished	2
Q20.7	Collaboration	Collaboration with other networks is promoted by management	2
Q20.8		Sponsoring organization suggests collaborating organizations	2
Q20.9		Organziations collaborate because there are no alternatives	2
	Meta-governance		
Q20.10	Meta-exchange	Market of the project New versus Traditional	2
Q20.11	Meta-organization	Sponsor allows for SPVs in all networks	2
020.12	Meta-heterarchy	Sponsor allows to setup own governance structures	2
	Meta-solidarity	Sponsor informs about opportunities to collaborate with new actors	2
Q20.15	Demographics		-
Q22	Personal	Role in the project	4
Q23		Years of experience in this role	4
	Project	Country the project took place	4
Q25	-,	The project geography was national versus international	1
Q26	Organization	Company size (in employees)	3
Q27		Industry	4
Q28		Project type done in the organization	1
Q29	Project	Approximate project costs	1
	Network	Network size (in nuber of organizations)	1

Types of scales: 1= multiple choice, 2=Strongly Disagree to Strongly Agree, 3= Semantic differential scale, 4= free text entry

#### References

- Adami, V. S., & Verschoore, J. R. (2018). Implications of network relations for the governance of complex projects. *Project Management Journal*, 49(2), 71-88.
- Ansell, C. (2000). The networked polity: Regional development in Western Europe. *Governance*, *13*(2), 279-291.
- Aras, G., & Crowther, D. (2010). Corporate social responsibility: A broader view of corporate governance. In G. Aras & D. Crowther (Eds.), A handbook of corporate governance and social responsibility (pp. 265-285). Farnham, UK: Gower Publishing Limited.
- Bhaskar, R. (2016). Enlightened common sense: The philosophy of critical realism. Abingdon, Oxon, UK: Routledge.
- Biesenthal, C., & Wilden, R. (2014). Multi-level project governance: Trends and opportunities. International Journal of Project Management, 32(8), 1291-1308.
- Braithwaite, J. (2020). Meta governance of path dependencies: Regulation, welfare, and markets. *The ANNALS of the American Academy of Political and Social Science*, *691*(1), 30-49.
- Clegg, S. R., Pitsis, T. S., Rura-Polley, T., & Marosszeky, M. (2002). Governmentality matters: designing an alliance culture of inter-organizational collaboration for managing projects. *Organization Studies*, 23(3), 317-337.
- Cronbach, L. J. (1951). Coefficient alpha and the internal structure of tests. *psychometrika*, 16(3), 297-334.
- Davis, J. H., Schoorman, F. D., & Donaldson, L. (1997). Toward a stewardship theory of management. Academy of Management Review, 22(1), 20-47.
- DeFillippi, R., & Sydow, J. (2016). Project networks: Governance choices and paradoxical tensions. *Project Management Journal*, 47(5), 6-17.
- Denicol, J., Davies, A., & Krystallis, I. (2020). What Are the Causes and Cures of Poor Megaproject Performance? A Systematic Literature Review and Research Agenda. *Project Management Journal*, 8756972819896113.
- Denicol, J., Davies, A., & Pryke, S. (2021). The organisational architecture of megaprojects. International Journal of Project Management, 39(4), 339-350.

Donaldson, L. (2001). The contingency theory of organizations. Thousand Oaks: Sage Publications.

- Fornell, C., & Larcker, D. F. (1981). Evaluating structural equation models with unobservable variables and measurement error. *Journal of marketing research*, *18*(1), 39-50.
- Grandori, A., & Soda, G. (1995). Inter-firm networks: antecedents, mechanisms and forms. *Organization Studies*, *16*(2), 183-214.
- Gulati, R., Wohlgezogen, F., & Zhelyazkov, P. (2012). The two facets of collaboration: Cooperation and coordination in strategic alliances. *Academy of Management Annals*, *6*(1), 531-583.
- Hair, Anderson, R., Tatham, R., & Black, W. (1998). Factor analysis. Multivariate data analysis. Prentice Hall, USA.
- Hair, Babin, B., Money, A., & Samouel, P. (2003). Essentials of business research methods.Hoboken, New Jersey, USA: Johns Wiley & Sons Inc.
- Hair, Hult, G. T. M., Ringle, C. M., & Sarstedt, M. (2014). A primer on partial least squares structural equation modeling (PLS-SEM) (1st ed.). Thousand Oaks, CA: Sage Publications Inc.
- Hair, Hult, G. T. M., Ringle, C. M., & Sarstedt, M. (2017). A primer on partial least squares structural equation modeling (PLS-SEM) (2nd ed.). Thousand Oaks, CA, USA: Sage Publications.
- Hooghe, L., & Marks, G. (2001). Types of multi-level governance. *European integration online papers (EIoP), 5*(11), 9163–9170.
- Inkpen, A. C., & Tsang, E. W. (2005). Social capital, networks, and knowledge transfer. *Academy of Management Review*, *30*(1), 146-165.
- Jessop, B. (2009). From governance to governance failure and from multi-level governance to multiscalar meta-governance. In B. Arts, A. Lagendijk, & H. Houtum (Eds.), *The Disoriented State: Shifts in Governmentality, Territoriality and Governance* (Vol. 49, pp. 625–646). Dordrecht: Springer.
- Kapucu, N., & Hu, Q. (2020). *Network governance: Concepts, theories, and applications*. New York: Routledge.

Kenny, D. A. (2009). Mediation. Retrieved from http://davidakenny.net/cm/mediate.htm#WIM

- Kock, N. (2015). Common method bias in PLS-SEM: A full collinearity assessment approach. *International Journal of e-Collaboration*, 11(4), 1-10.
- Kooiman, J., & Jentoft, S. (2009). Meta-governance: values, norms and principles, and the making of hard choices. *Public administration*, 87(4), 818-836.
- Lejano, R., Ingram, M., & Ingram, H. (2014). *The power of narrative in environmental networks*. Cambridge, MA: MIT Press.
- Li, Y., Lu, Y., Ma, L., & Kwak, Y. H. (2018). Evolutionary governance for mega-event projects (MEPs): a case study of the World Expo 2010 in China. *Project Management Journal*, 49(1), 57-78.
- Lundin, R. A., Arvidsson, N., Brady, T., Ekstedt, E., Midler, C., & Sydow, J. (2015). *Managing and working in project society*. Cambridge, UK: Cambridge University Press.

Morris, P. W. (1997). The Management of Projects. London, UK: Thomas Telford.

Müller, R. (2009). Project Governance. Surrey: Gower.

- Müller, R. (2017). Organizational Project Governance. In R. Müller (Ed.), Governance and Governmentality for Projects: Enablers, Practices and Consequences (pp. 11-24). New York, NY: Routledge.
- Müller, R. (2019). Governance, governmentality and project performance: the role of sovereignty. International Journal of Information Systems and Project Management, 7(2), 5-17.
- Müller, R., Aix-Segun, C., Alonderienė, R., Bourgault, M., Chmieliauskas, A., Drouin, N., . . . Zhu, F. (2022). A (meta)governance framework for multi-level governance of inter-organizational project networks. Advance Preprint.
- Müller, R., Shao, J., & Pemsel, S. (2016). *Organizational enablers for project governance*. Newton Square, USA: Project Management Institute.
- Müller, R., Turner, R., Andersen, E. S., Shao, J., & Kvalnes, Ø. (2014). Ethics, trust, and governance in temporary organizations. *Project Management Journal*, *45*(4), 39-54.
- Podsakoff, P. M., & Organ, D. W. (1986). Self-reports in organizational research: Problems and prospects. *Journal of Management*, *12*(4), 531-544.

Power, M. (1997). The audit society: Rituals of verification. Oxford, UK: Oxford University Press.

- Provan, K. G., Fish, A., & Sydow, J. (2007). Interorganizational networks at the network level: A review of the empirical literature on whole networks. *Journal of Management*, 33(3), 479-516.
- Pryke, S., Badi, S., Almadhoob, H., Soundararaj, B., & Addyman, S. (2018). Self-organizing networks in complex infrastructure projects. *Project Management Journal*, 49(2), 18-41.
- Sainati, T., Brookes, N., & Locatelli, G. (2017). Special purpose entities in megaprojects: empty boxes or real companies? *Project Management Journal*, 48(2), 55-73.
- Saunders, M., Lewis, P., & Thornhill, A. (2019). *Research methods for business students* (eighth ed.). Boston, USA: Pearson.
- Sharma, S., Durand, R. M., & Gur-Arie, O. (1981). Identification and analysis of moderator variables. *Journal of marketing research*, 18(3), 291-300.
- Šimkonis, Š., Müller, R., Alonderienė, R., Chmieliauskas, A., & Pilkienė, M. (2021). Multi-level Governance in Inter-organizational Project Settings. Paper presented at the Proceedings of the British Academy of Management (BAM) Conference in the Cloud, Lancaster University, UK
- Sørensen, E., & Torfing, J. (2007). Theoretical approaches to metagovernance. In E. Sørensen & J. Torfing (Eds.), *Theories of democratic network governance* (pp. 169-182). London, UK: Palgrave MacMillan.
- Svejvig, P. (2021). A Meta-theoretical framework for theory building in project management. International Journal of Project Management.
- Sydow, J., & Braun, T. (2018). Projects as temporary organizations: An agenda for further theorizing the interorganizational dimension. *International Journal of Project Management*, *36*(1), 4-11.
- Torfing, J. (2016). Metagovernance. In C. Ansell & J. Torfing (Eds.), *Handbook on Theories of Governance* (pp. 525-537). Cheltenham, UK: Edward Elgar Publishing.
- Unterhitzenberger, C., & Moeller, D. (2021). Fair project governance: An organisational justice approach to project governance. *International Journal of Project Management*.

Whetten, D. A. (2002). Modelling-as-theorizing: A systematic methodology for theory development.In D. Partington (Ed.), *Essential skills for management research* (pp. 45-71). Thousand Oaks, CA: Sage Publications.

Williamson, O. E. (1985). The economic institutions of capitalism. New York, USA: The Free Press.